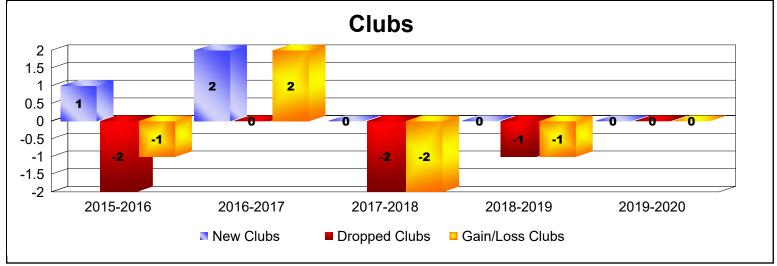
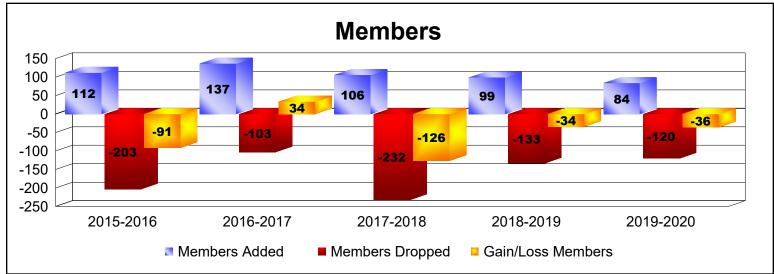
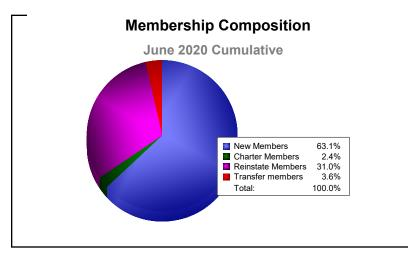
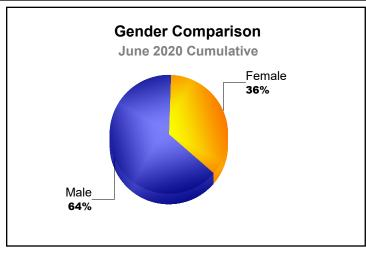
District 11 A1 As of June 2020 Cumulative

Year	New Clubs	Dropped Clubs	Gain/ Loss Clubs	New Members	Charter Members	Reinstate Members	Transfer Members	Total Member Added	Total Members Dropped	Gain/ Loss Members
2015-2016	1	-2	-1	70	31	8	3	112	-203	-91
2016-2017	2	0	2	86	40	8	3	137	-103	34
2017-2018	0	-2	-2	66	5	16	19	106	-232	-126
2018-2019	0	-1	-1	80	4	12	3	99	-133	-34
2019-2020	0	0	0	53	2	26	3	84	-120	-36
Average	1	-1	0	71	16	14	6	108	-158	-51









MBR0065 Page 1 of 1 7/7/2020 3:49:03AM